#### **Product data sheet**

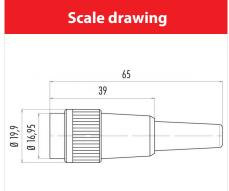
## Miniature connectors




Product description Bayonet female cable connector, Contacts: 16, 3.0 - 6.0 mm, shielding is not possible, solder, IP40

Area Bayonet series 678
Order number 99 0658 00 16







You can find the component part drawing on the next page.

# **Technical data**

### **General values**

Connector design
Connector locking system
Termination
Wire gauge (mm)
Wire gauge (AWG)
Cable outlet
Upper limit temperature
Lower limit temperature
Customs tariff number
Packaging Unit

female cable connector Bayonet solder max. 0.25 mm<sup>2</sup> max. 24 3.0 - 6.0 mm 85 °C - 40 °C 85369010 40

### **Electrical values**

Rated current (40 °C) 3 A Rated voltage 60 V Rated impulse voltage 500 V Pollution degree Overvoltage category Insulating material group  $\geq 10^{10} \, \Omega$ Insulation resistance EMC compliance shielding is not possible Degree of protection > 500 Mating cycles Mechanical operation

#### Material

Contact material CuSn (bronze)
Contact plating Au (gold)
Contact body material PBT (UL94 V-0)
Housing material PA
REACH SVHC CAS 7439-92-1 (Lead)

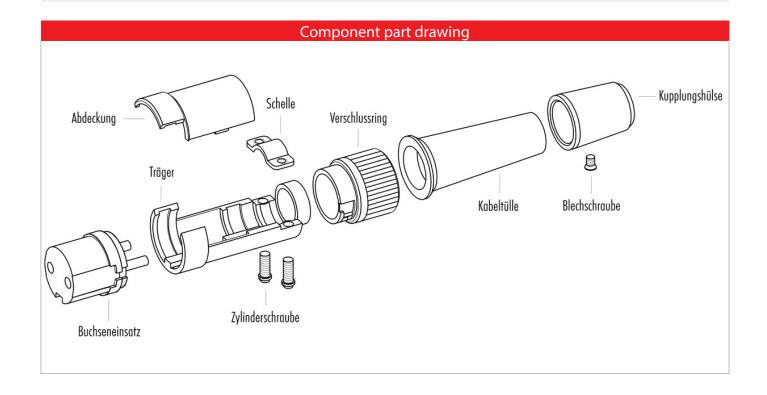
## **Product data sheet**

# Miniature connectors



Product description Bayonet female cable connector, Contacts: 16, 3.0 - 6.0 mm, shielding is not possible, solder, IP40

Area Bayonet series 678
Order number 99 0658 00 16



## **Product data sheet**

# Miniature connectors



Product description Bayonet female cable connector, Contacts: 16, 3.0 - 6.0 mm, shielding is not possible, solder, IP40

Area Bayonet series 678
Order number 99 0658 00 16

# Security notices

The connectors are designed for use in plant, control system and electrical equipment. The end user is responsible for checking whether the connectors are suitable for use in other applications.